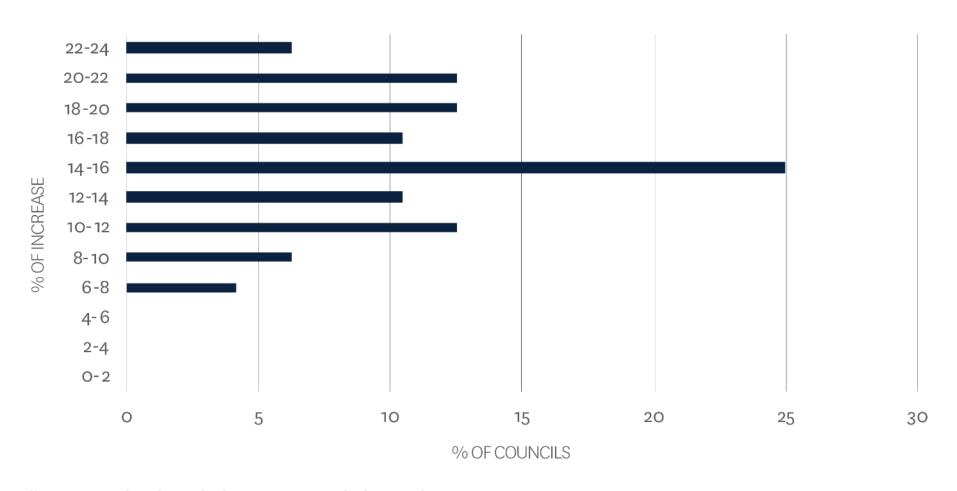
SE SERVICION OF THE SER

LET'S TALK ABOUT RATES.

All councils are struggling with rates rises due to inflation and other factors. We need a <u>national</u> conversation about funding.

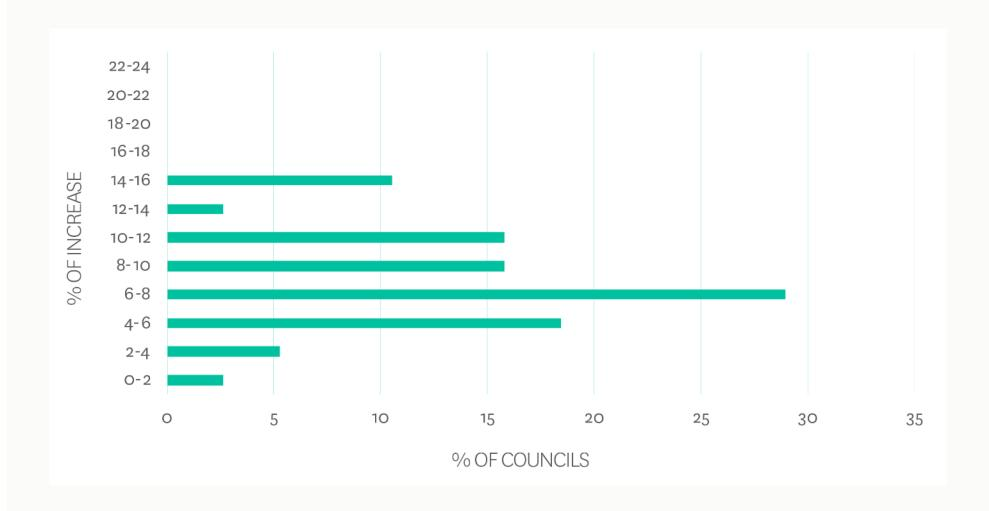
2025 DRAFT RATES RISES.

HIGHEST: 24%
AVERAGE: 15.3%
LOWEST: 6%

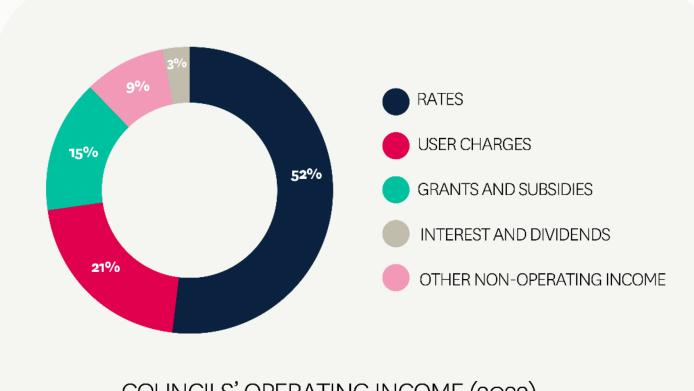


2026 - 2035 DRAFT RATES RISES.

HIGHEST: 15% AVERAGE: 8% LOWEST: 2%



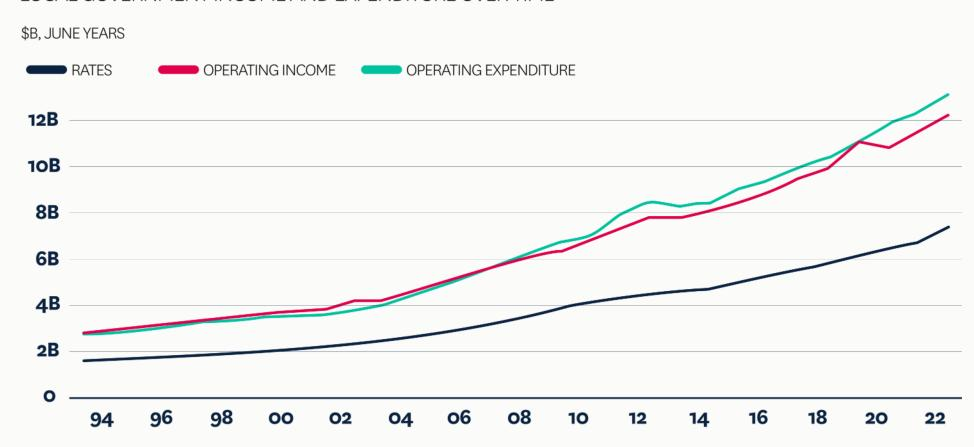
RATES ACCOUNT FOR MORE THAN HALF OF COUNCIL FUNDING.



COUNCILS' OPERATING INCOME (2022)

RATES AND INCOME HAVEN'T KEPT PACE WITH EXPENDITURE

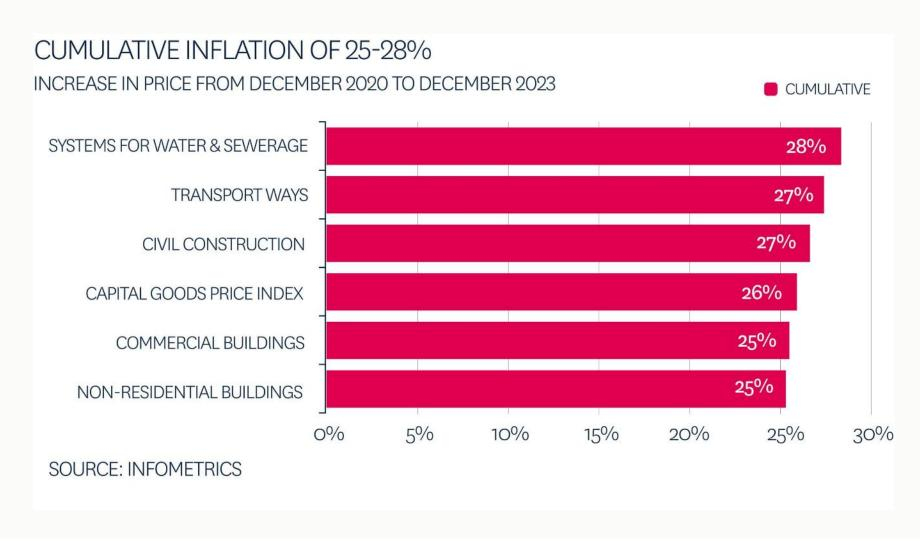
LOCAL GOVERNMENT INCOME AND EXPENDITURE OVER TIME



SOURCE: INFOMETRICS

Councils' costs have increased astronomically. LGNZ asked Infometrics to run the numbers...

Essential infrastructure skyrocketed in price over the past three years.



BRIDGES ARE

3896

MORE EXPENSIVE TO BUILD THAN THREE YEARS AGO.




ROADS AND WATER
SUPPLY SYSTEMS ARE

MORE EXPENSIVE TO BUILD THAN THREE YEARS AGO.

SEWERAGE SYSTEMS ARE

MORE EXPENSIVE TO BUILD THAN THREE YEARS AGO.



NEW CHALLENGES BRING NEW COSTS.

- > Climate change
- > Transitioning to a low carbon economy
- > Infrastructure demands
- > Tourism growth
- > Emerging biosecurity threats



Most councils are at a point where sweating assets or underinvesting in new assets would impact on services.

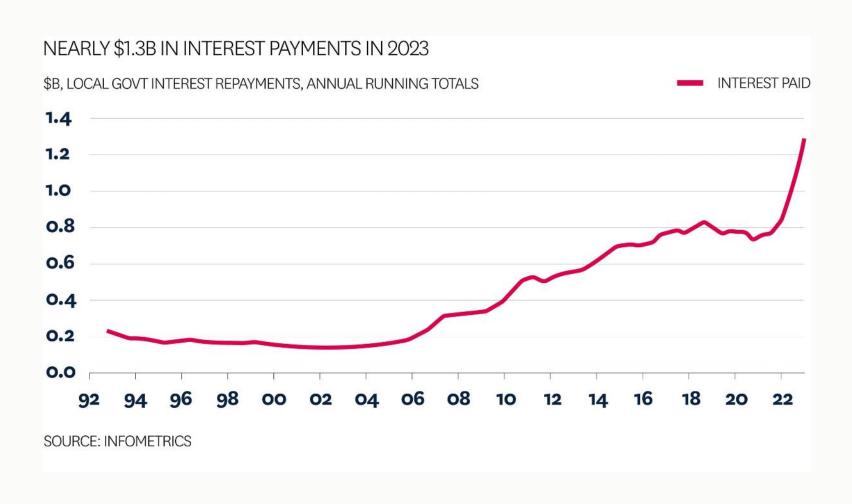
TACKLING HISTORIC UNDERINVESTMENT

FORECAST CAPITAL EXPENDITURE IN 2021-31 LONG-TERM PLANS, COMPARED TO 2018-28 LONG TERM PLANS

Capital expenditure	2018-28 long term plan (billions)	2021-31 long term plans (billions)	% increase
Meet additional demand	\$12.4	\$18.2	47%
Improve level of service	\$18.6	\$26.5	42 %
Renew existing assets	\$23.5	\$32.5	36%
Total	\$54.5	\$77.2	42%

ANALYSED FROM INFORMATION COLLECTED FROM COUNCILS' ANNUAL REPORTS, CONTROLLER AND AUDITOR GENERAL


Councils have taken on debt to fund infrastructure investment – and are now paying huge interest costs.



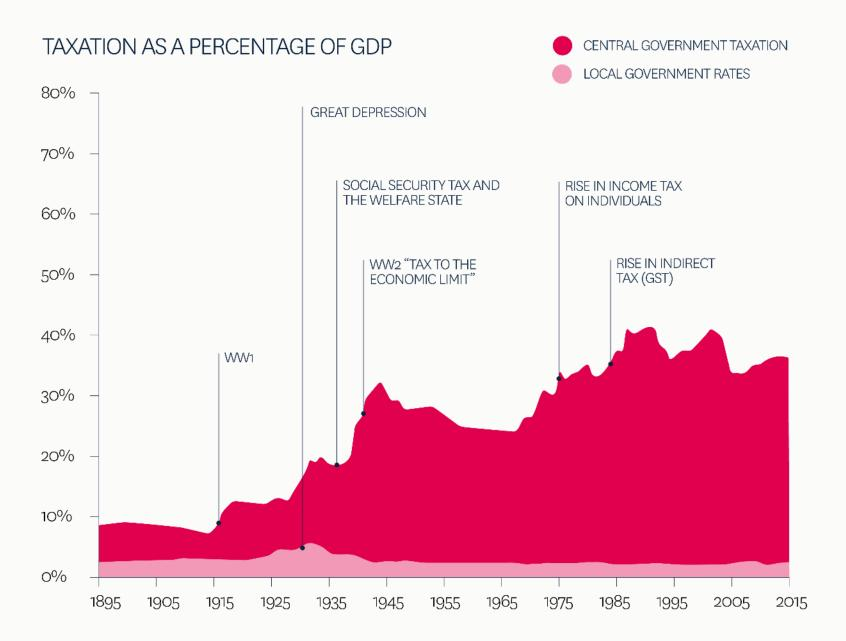
UNFUNDED MANDATES

Additional council responsibilities and stronger standards coupled with reduced funding levers are making the situation harder.

For example, estimated costs to councils of complying with the National Policy Statement for Freshwater Management are between \$1.4 - \$2.1b, with ongoing costs of up to \$59m a year.



THE SIZE OF THE TAX TAKE





SUPPORTING THE RATES RISE CONVERSATION.

LGNZ is supporting councils through our media narrative and discussions with the Government about the need for additional funding levers.

MEDIA MENTIONS.

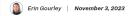
Since December 2023, LGNZ's generated 48 unique media stories.



Longer terms, more sustainable funding required, says council boss



Funding anxiety across the country as local government considers its future



NEW ZEALAND / POLITICS

Council rates hikes 'mature approach' to help pay for billions needed for infrastructure - LGNZ



Infrastructure crisis looming

February 03. 2024. • 07:01am

large for our country's councils

FOR MORE INFORMATION

= Example : email/ policy@lgnz.co.nz