WATER GOVERNANCE DOARD

Three Waters Asset Management Piun

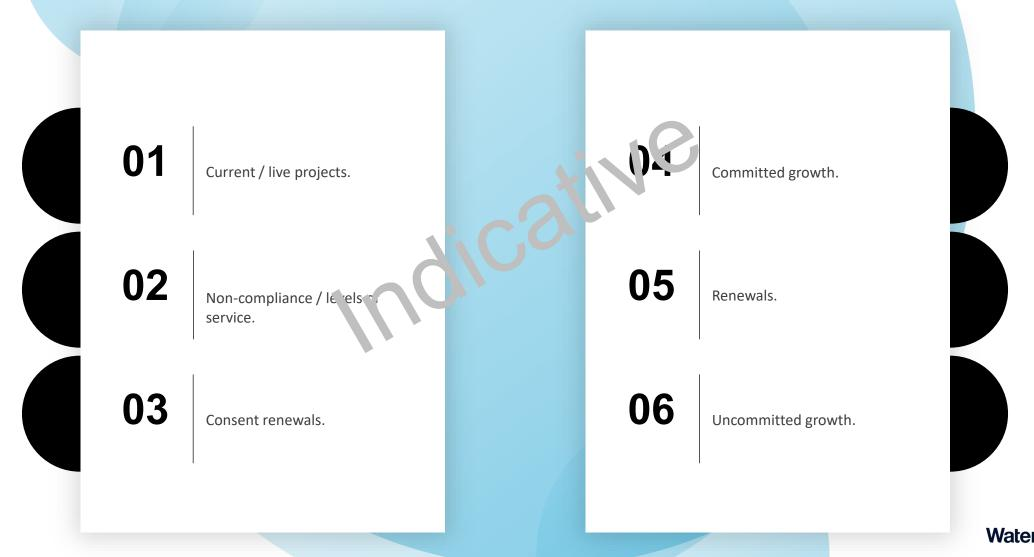
2024-2034(+)

October 2023



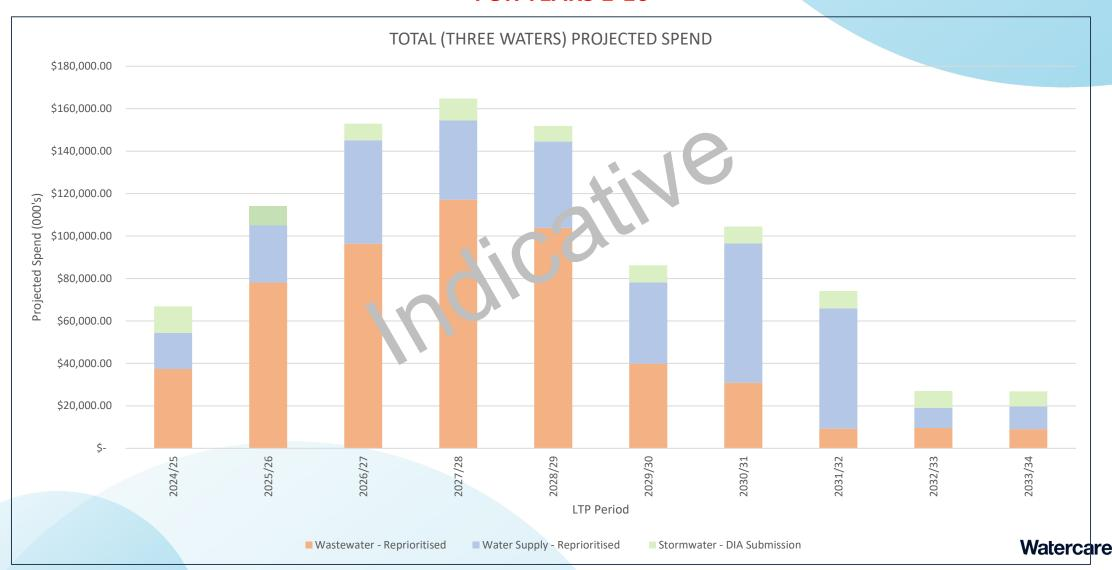
PRIORITISATION CRITERIA

The following criteria was used to develop the Asset Management Plan and further prioritise projects following the delay of the Water Services Entities.



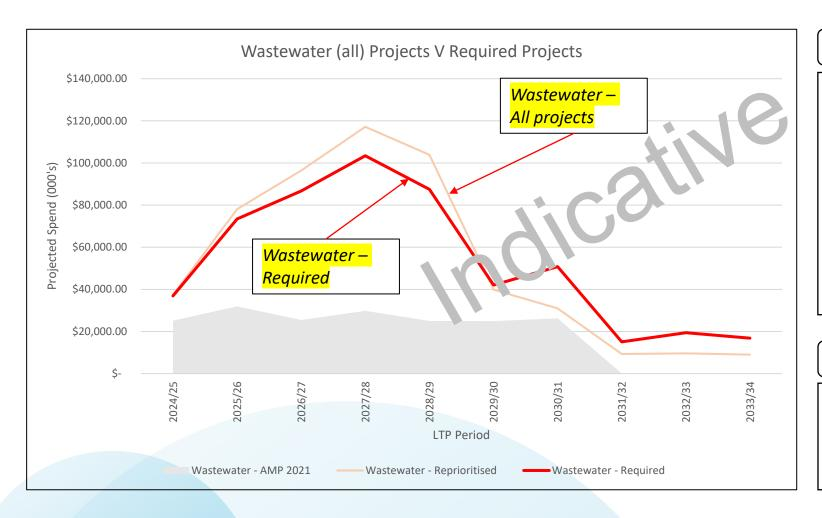
PROJECTED SPEND – ALL PROJECTS

- FOR YEARS 1-10



ALL WASTEWATER PROJECTS V REQUIRED PROJECTS

- FOR YEARS 1-10



Methodology

The "Required" projects line contains:

- All "Resource Consent" projects
- All Treatment Plant projects (with some delay):
 - Short-term
 - Long-term upgrades
- Projects for "committed growth and/or resolving existing level of service issues under:
 - Pump stations
 - Network to meet committed growth and existing level of service issues

Consequences

Most projects relating to "uncommitted growth" were removed.

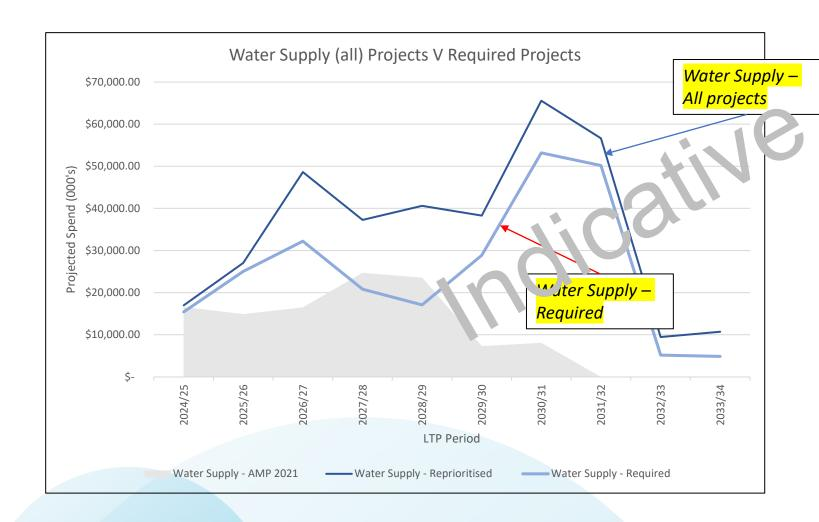
Examples:

Te Kowhai – will not be able to be serviced,



ALL WATER SUPPLY PROJECTS V REQUIRED PROJECTS

- FOR YEARS 1-10



Methodology

The "Required" projects line contains:

- All "Resource Consent" projects
- All Treatment Plant (compliance treatment quality and capacity) projects:
 - Short-term
 - Long-term upgrades
- Projects for "committed growth and/or resolving existing level of service issues under:
 - Reservoirs security of supply
 - Pump station areas of low pressures
 - Network to meet committed growth, firefighting, headloss and other issues

Consequences

Most projects relating to "uncommitted growth" were removed.

Examples:

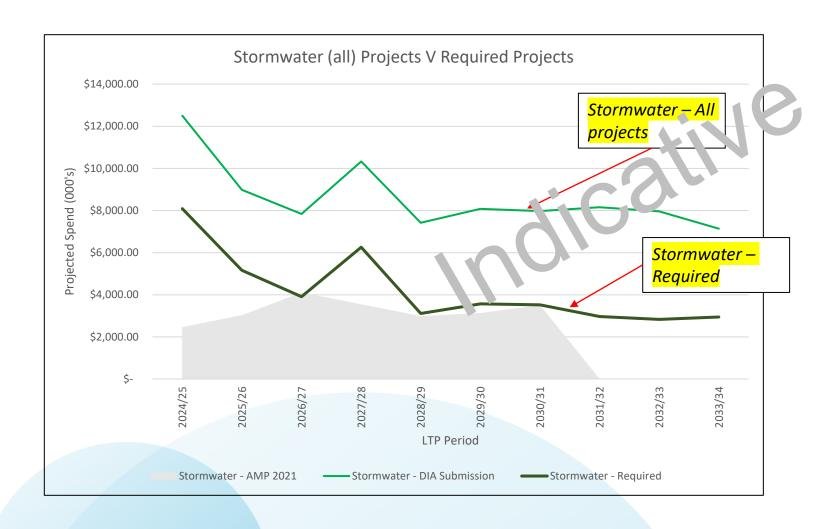
Te Kowhai – will not be able to be serviced,

Ohinewai – will not be able to be serviced Pokeno – Havelock and other growth areas will not be serviced



ALL STORMWATER PROJECTS V REQUIRED PROJECTS

- FOR YEARS 1-10





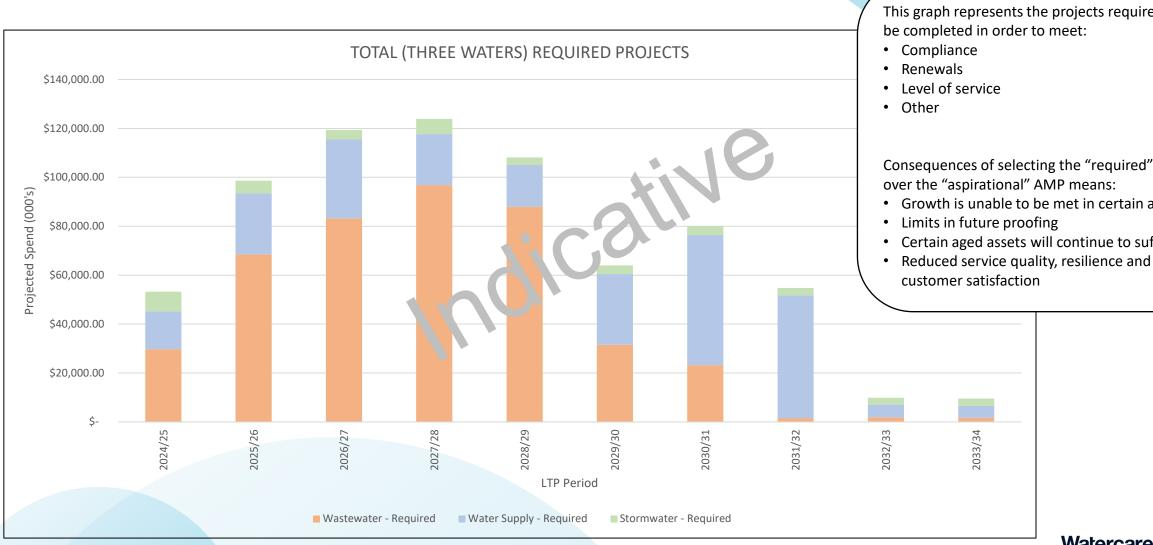
The "Stormwater – Required" line has removed most:

- Network extensions
- Network upgrades
- Pump station upgrades
- Community education initiatives
- Raingardens and other assets
- No Ngaruawahia Structure Plan CMP projects
- CMP recommended projects for other townships not included



PROJECTED SPEND - REQUIRED PROJECTS

- FOR YEARS 1-10



This graph represents the projects required to be completed in order to meet:

Consequences of selecting the "required" AMP over the "aspirational" AMP means:

- Growth is unable to be met in certain areas
- Certain aged assets will continue to suffer

